WESTERNUNITEDDAIRIES

WEEKLY UPDATE | NOVEMBER 14, 2023

WUD Shows Support in Tulare County after Dairy Industry Attack



In September, <u>a billboard was placed in Tulare County</u> urging Californians to ditch dairy. Physicians Committee for Responsible Medicine paid for the billboard on Highway 99 in Tulare, claiming that most livestock emissions that cause climate change come from dairy. A pro-dairy billboard campaign was organized by Western United Dairies in conjunction with the Tulare County Farm Bureau and the Tulare Chamber as a response. The campaign is based on WUD's Green Cow brand, which emphasizes the environmental sustainability advancements made by California Dairy Families.

WUD's billboard can be seen at the International Agri-Center in Tulare off Highway 99. The social media graphics associated with the billboard campaign can be <u>found on our website for sharing</u>.

Earlier this year, the California Cattle Council ran a public affairs campaign built on our <u>Green Cow brand</u>, where they produced a television advertisement that showcased how California dairy farmers are tackling climate change. The TV spot can be viewed <u>here</u>.

New on Seen & Herd: October PRB Meeting Recap

This week on the podcast, Anja Raudabaugh provided a recap of the October 31st PRB Meeting, giving updates on the QIP petition and survey. Anja also discusses the agenda items for the upcoming meeting on November 17th. See page two for meeting information.

For more questions about the upcoming PRB meeting, please get in touch with Anja Raudabaugh at anja@wudairies.com. For questions about the podcast, please email Amanda Russell at podcast@wudairies.com.

Weekly Update Delivery Options

Send change of address or request for delivery to WUD by phone or email at: (209)527-6453 info@wudairies.com

Struggling with Depresssion?

Call 1-800-784-2433 any time, 24x7, for a live, trained person to talk with or to find local resources.

LUC: Lecheros Unidos de California

Western United Dairies is proud to host LUC, a clearinghouse of resources to assist in all aspects of searching for and hiring employees for your dairy.

LUC services are offered in Spanish & English & include:

- Free advertisement of job postings to a wide audience of potential employees
- Phone call interviews with translation services
- Access to a pool of prescreened employees with dairy experience

For more information, visit: westernuniteddairies.com/ lecheros-unidos

PRB Meeting - November 17 - 11am

The meeting will be hybrid: In-person: Tulare County Ag Commissioner's Office Auditorium, 4437 S. Laspina Street, Tulare, CA 93274

Online via Zoom: https://bit.ly/49u49nZ Meeting ID: 858 9889 7510 Password: 3#se1ed5

To Join By Phone: Call 669 444 9171 and follow the instructions provided. Meeting ID: 858 9889 7510 Password: 86812836

SEE THE AGENDA

Last Call for WUD District Director Nomination Forms

The deadline for District Director nomination forms is nearing, with forms due **no later than Friday**, **November 17, 2023**. Visit our website to view the open seats and download the nomination form. Any member in good standing may run for a director position.

MORE DETAILS & DOWNLOAD FORM

We Want Your Dairy Pictures!

Be featured in our 2024 World Ag Expo Booth! We're seeking photos of WUD members dairying in the past. Photos can include family pictures, operations, and dairy

life. Email your photos to rashell@wudairies.com

THANK YOU TO OUR CURRENT SPONSORS.



December Kitchen Table Meeting Schedule

The events are open to all WUD members. We look forward to seeing you!

HUMBOLDT

December 5, 2023 • 5:00pm Fernbridge Cafe 623 Fernbridge Dr • Fortuna, CA 95540

SONOMA/MARIN

December 6, 2023 • 11:00am Washoe House 2840 Roblar Rd • Petaluma, CA 94952

Please RSVP with Kyle Lutz at kyle@wudairies.com

ADVERTISE WITH US

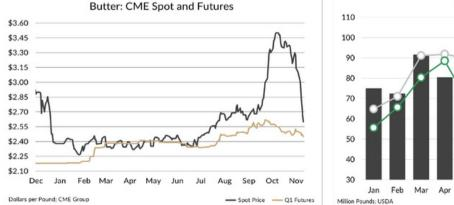
WEEKLY MARKET UPDATE

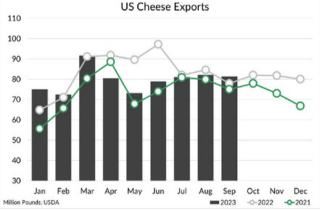
The CME butter market plunged as decent supplies, ample cream and slower demand weighed on prices. The spot price slid nearly 51 cents, the fourth-largest weekly drop on record.

- US retail sales data shows October butter purchases down on the year. Numbers may improve as we head into the holiday season.
- There's enough cheese around to meet demand, leaving CME cheddar markets under \$1.70 per pound. For the first time since June, barrels climbed over blocks.
- US cheese prices haven't moved low enough to generate more export demand. Year-to-date through September, outbound volume totaled 715.9 million pounds, down 34.2 million pounds on the year.
- Domestic cheese usage January-September totaled 10.106 billion pounds, up 0.6% on the year.
- Skim milk powder prices rose at the latest GlobalDairyTrade event, up 2.4% to \$1.24 per pound. But whole milk powder declined

2.9% to \$1.35 per pound. In Chicago, spot nonfat dry milk followed SMP's lead, rising on the week.

- Lower demand, uncompetitive pricing and reduced output sent NDM/SMP exports tumbling. Volume for the nine months through September reached 1.348 billion pounds, down -30.2 million pounds compared to 2022.
- USDA's recent *World Agricultural Supply and Demand Estimates* report was bearish for grains, with corn and soybean yields, stocks and production above pre-report estimates. Nearby futures slipped on the news.
- More and more consumers struggle with debt. New data from the US Federal Reserve shows total consumer credit outstanding reached \$4.98 trillion in September, up 3.5% on the year.





NOVEMBER 14, 2023

	Futures	Milk Price (Floor) Guarantee @ 95%	Premium Per CWT (CA)		
January - Ma	arch 2024				
Class III	\$17.47	\$16.60	\$0.21		
Class IV	\$18.86	\$17.92	\$0.17		
April - June 2	2024				
Class III	\$18.17	\$17.26	\$0.35		
Class IV	\$19.31	\$18.35	\$0.44		
July - Septer	nber 2024				
Class III	\$18.53	\$17.60	\$0.44		
Class IV	\$19.73	\$18.75	\$0.56		
October - De	ecember 2024				
Class III	\$18.56	\$17.64	\$0.52		
Class IV	\$19.76	\$18.78	\$0.59		
January - Ma	arch 2025				
Class III	\$18.15	\$17.24	\$0.52		
Class IV	\$18.15	\$17.24	N/A		

CME Commodity Prices								
	Blocks	Barrels	Butter	NDM	Dry Whey			
Nov-06	\$1.7000	\$1.5800	\$3.0100	\$0.3850				
Nov-07	\$1.6975	\$1.5450	\$0.3850					
Nov-08	\$1.6300	\$1.6200	\$1.1800	\$0.3925				
Nov-09	\$1.6400	\$1.6500	\$2.7000	\$1.2000	\$0.3950			
Nov-10	\$1.6000	\$1.6500	\$2.6000	\$1.2000	\$0.3975			
Average	\$1.6535	\$1.6090	\$2.8010	\$1.1850	\$0.3910			
Weekly Change	-0.0650	0.0100	-0.5075	0.0150	0.0100			
Order 51: Latest Prices								
	Jul	Aug	Sep	Oct	Nov			
Class I LA	\$19.62	\$18.92	\$21.20	\$21.77	\$22.05			
Class II	\$19.12	\$19.91	\$19.98	\$21.95				
Class III	\$13.77	\$17.19	\$18.39	\$16.84				

\$18.91

\$0.77

\$17.96

\$17.46

\$19.09

\$0.81

\$19.20

\$18.70

\$21.49

⊜Ever.Ag

209 768 6313

Class IV

Blend: LA*

Blend: Tulare*

*Does not include Quota Deduction

PPD

\$18.26

\$1.76

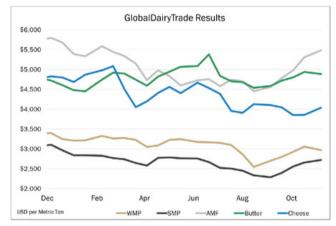
\$15.53

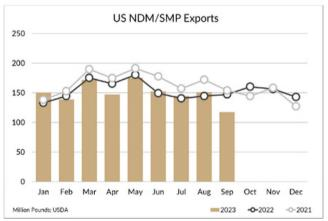
\$15.03

USDA Dairy Margin Coverage (per CWT)

Month	A	ll Milk		Feed		largin timate	Esti	emnity mate @ Margin
Jan-23	\$	23.10	\$	15.16	\$	7.94	\$	1.56
Feb-23	\$	21.60	\$	15.41	\$	6.19	\$	3.31
Mar-23	\$	21.10	\$	15.02	\$	6.08	\$	3.42
Apr-23	\$	20.70	\$	14.86	\$	5.84	\$	3.66
May-23	\$	19.30	\$	14.47	\$	4.83	\$	4.67
Jun-23	\$	17.90	\$	14.25	\$	3.65	\$	5.85
Jul-23	\$	17.40	\$	13.88	\$	3.52	\$	5.98
Aug-23	\$	19.70	\$	13.24	\$	6.46	\$	3.04
Sep-23	\$	21.00	\$	12.56	\$	8.44	\$	1.06
Oct-23	\$	20.31	\$	12.24	\$	8.07	\$	1.43
Nov-23	\$	21.13	\$	12.20	\$	8.94	\$	0.56
Dec-23	\$	20.58	\$	12.15	\$	8.43	\$	1.07
	Jan-23 Feb-23 Mar-23 Apr-23 Jun-23 Jun-23 Jul-23 Aug-23 Sep-23 Oct-23 Nov-23	Jan-23 \$ Feb-23 \$ Mar-23 \$ Apr-23 \$ Jun-23 \$ Jul-23 \$ Aug-23 \$ Sep-23 \$ Oct-23 \$ Nov-23 \$	Jan-23 \$ 23.10 Feb-23 \$ 21.60 Mar-23 \$ 21.10 Apr-23 \$ 20.70 May-23 \$ 19.30 Jun-23 \$ 17.90 Jul-23 \$ 17.40 Aug-23 \$ 19.70 Sep-23 \$ 21.00 Oct-23 \$ 20.31 Nov-23 \$ 21.13	Jan-23\$23.10\$Feb-23\$21.60\$Mar-23\$21.10\$Apr-23\$20.70\$May-23\$19.30\$Jun-23\$17.90\$Jul-23\$17.40\$Aug-23\$21.00\$Cot-23\$20.31\$Nov-23\$21.13\$	Jan-23\$23.10\$15.16Feb-23\$21.60\$15.41Mar-23\$21.10\$15.02Apr-23\$20.70\$14.86May-23\$19.30\$14.47Jun-23\$17.90\$14.25Jul-23\$17.40\$13.88Aug-23\$19.70\$13.24Sep-23\$21.00\$12.56Oct-23\$20.31\$12.24Nov-23\$21.13\$12.20	Jan-23 \$ 23.10 \$ 15.16 \$ Feb-23 \$ 21.60 \$ 15.41 \$ Mar-23 \$ 21.10 \$ 15.02 \$ Apr-23 \$ 20.70 \$ 14.86 \$ May-23 \$ 19.30 \$ 14.47 \$ Jun-23 \$ 17.90 \$ 14.25 \$ Jul-23 \$ 17.40 \$ 13.88 \$ Aug-23 \$ 19.70 \$ 13.24 \$ Sep-23 \$ 20.31 \$ 12.56 \$ Oct-23 \$ 20.31 \$ 12.24 \$ Nov-23 \$ 21.13 \$ 12.20 \$	Jan-23 \$ 23.10 \$ 15.16 \$ 7.94 Feb-23 \$ 21.60 \$ 15.41 \$ 6.19 Mar-23 \$ 21.10 \$ 15.02 \$ 6.08 Apr-23 \$ 20.70 \$ 14.86 \$ 5.84 May-23 \$ 19.30 \$ 14.47 \$ 4.83 Jun-23 \$ 17.90 \$ 14.25 \$ 3.65 Jul-23 \$ 17.40 \$ 13.88 \$ 3.52 Aug-23 \$ 19.70 \$ 13.24 \$ 6.46 Sep-23 \$ 21.00 \$ 12.56 \$ 8.44 0ct-23 \$ 20.31 \$ 12.24 \$ 8.07 8.07 8.04 8.07 8.04	Jan-23 \$ 23.10 \$ 15.16 \$ 7.94 \$ Feb-23 \$ 21.60 \$ 15.41 \$ 6.19 \$ Mar-23 \$ 21.10 \$ 15.02 \$ 6.08 \$ Apr-23 \$ 20.70 \$ 14.86 \$ 5.84 \$ May-23 \$ 19.30 \$ 14.47 \$ 4.83 \$ Jun-23 \$ 17.90 \$ 14.25 \$ 3.65 \$ Jul-23 \$ 17.40 \$ 13.88 \$ 3.52 \$ Aug-23 \$ 19.70 \$ 13.24 \$ 6.46 \$ Sep-23 \$ 20.31 \$ 12.56 \$ 8.44 \$ Oct-23 \$ 20.31 \$ 12.20 \$ 8.94 \$

Estimates only. As of 11/10/2023 and based on futures markets which can change daily.





WEEKLY UPDATE | PAGE 4